Puffin Picture Book



KS1/

KS2

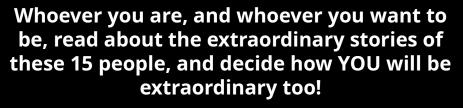
RRP



BY RASHMI SIRDESHPANDE★


ILLUSTRATED BY ANNABEL

TEMPEST



Meet well-known faces from around the world: artist Frida Kahlo, leader Nelson Mandela environmentalist David Attenborough – and discover unsung heroes like physics whizz Sau Lan Wu, and a spy you (probably) haven't heard of . . .

Above all, discover that there are MANY ways to be extraordinary.





LOOKING AT PICTURE 1



Text & Comprehensi

Use an exclusive picture from *How To Be Extra*^{On} *Ordinary!* to improve pupils' comprehension skills, and spark their interest in historical figures.

INSPIRATION 1. The picture encourages pupils to think about the key theme in the book: that many people through history have achieved extra-ordinary things. As a preparatory activity, ask pupils to make create a list of things that they consider extra-ordinary. What extra-ordinary things would they like to achieve in the future?

INSPIRATION 2. This picture introduces the figure of David Attenborough as an extra-ordinary and inspirational person. Ask children to carry out some research into David Attenborough. Have they ever seen any of his shows? Has he taught them anything about the natural world that we live in? Ask them to create a documentary in the style of David Attenborough, but about David Attenborough himself!

ACTIVITY SHEETS

(Ideas

This book is all about extra-ordinary people and role models throughout history. Ask children about a role model from the book or their own lives. How does their role model influence them? What special qualities do their role models possess? Together, create a classroom display of extra-ordinary people. Use the Puffin template to help them gather the information they need.

LOOKING AT PICTURE 2



Introduce pupils to the art of picture book design and illustration.

INSPIRATION 1. The picture encourages pupils to consider the power of illustration to convey a key message in the book: what inspires people to achieve their dreams?

INSPIRATION 2. This picture shows the life story of Aeham Ahmad, from his time as a child in a Palestinian refugee camp to his life today as a concert pianist in Germany. Looking at the picture, ask children to think about how the story is laid out on the page and how the beginning, the middle and the end are shown.



Together, create a classroom display of extra-ordinary people. Use the Puffin template to help them gather the information they need





DISCOVERY DIFFICULT WONDROUS UNKNOWN

ACHIEVEMENT LONELY POWERFUL ADMIRABLE ORDINARY

DETERMINED AMBITIOUS EXTRA-ORDINARY STRONG HAPPY WORLD



COVER CLUES



SENTENCE STARTERS



I can see the following different elements.....



They tell me that.....



I think the different people included in the book might be

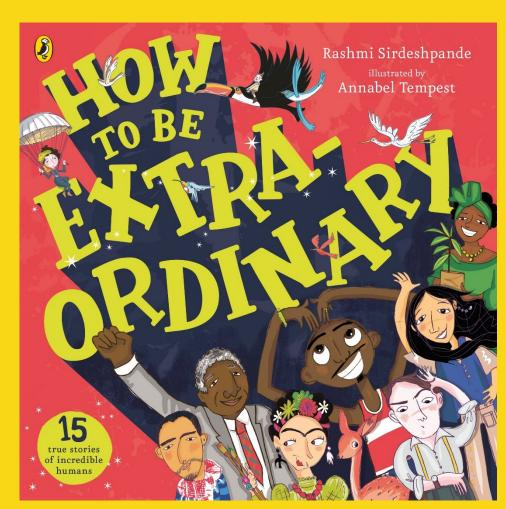


•••••



I can tell that the people included in the book come from

I predict that most important ideas and themes in the story are.....







What can you tell about the book from each element?










PROMPT QUESTIONS

- 1. What is this person doing? How would you describe her facial expressions? What do they suggest about her?
- 2. What do all of the birds make you think about? Why do you think the illustrator has included them?
- 3. Who might this person be? What are they doing? How would you describe this man?
- hools 4. Consider the text included in this roundel. How does it make you want to open the book and read on?



PICTURE 1: Text & Comprehension






- What has David been fascinated by 'Ever since he was a little boy'?
- What organisation did David join in 1952?
- Which of David's TV documentaries was 'the biggest wildlife documentary EVER'?
- What can you infer about David's passions from what you read on these pages? What do you think they are?
- Can you list at least two important issues that David Attenborough has 'woken up the world to'?



PICTURE 2: Design & Illustration





- How can you tell Aeham Ahmad's special talent just from looking at the illustrations on this picture?
- What effect does Aeham Ahmad's piano-playing have on the people around him? How does the illustrator show this?
- Why do you think the illustrator has included a map on this picture? What does it show?
- How does the illustrator use positive and negative imagery in this picture? What does this tell you about Aeham's journey?



